











COMPLETE WELLNESS SOLUTIONS









Whirlpools

Bathtubs


Spas

Saunas

Steam Solutions


Shower Panels

COMPLETE WAS SOLUTIONS









CONTENTS

Spas		
10	Gemini	16
	Fisher 2	18
	Avante	20
	Neon	22
	Aquagym max extreme	24
	Mercury	26
	Nirvana	28
	Hydrozone	30
	Xenon	32
	Palladium	34
	Aquaswim	36
Saunas		
40	Kubix	44
	Serene	46
	Kaya	48
	Relaxo	50
Whirlpools		
52	Arc	58
	Kubix Prime	60
	D' Arc	62
	Vignette Prime	64
	Kubix	66
	Alive	68
	Fonte	70
	Fonte	72
	Fonte-R	74
	Fusion	76
Free Standing Bathtubs		
80	Queen	82
	Alaska	84
	Saipan	86
	Eggy	88
	Julia	90

Built-in bathtubs		
00	Arc	94
\cup \subseteq	Kubix Prime	96
	Fonte	98
	Fonte	100
	Kubix	102
	Alive	104
	D' Arc	106
	Fonte-R	108
	Vignette Prime	110
	Fonte	112
	Fusion	114
Buthtub Fillers		
116	Florentine/Solo	118
	Queen's/ Continental	119
Accessories		
120	Drain Pipe	122
	Head Rest Sophi / Comfort	123
	Base Europa Kit for Bathtubs	123
	Ms Frame	123
Steam Solutions		
194	Mid Series	128
	Smart Vapour	130
	Archimede Square	132
	Archimede Corner	134
Shower Panels		
136	Curve Neo	140
	Infinity Black	142
	Infinity White	144
	Shinny	146
	Selfy	148
	Glassy-White	150
	Blak	152
	Glassy-Black	154
Project Series		
156	Fonte	158
	My Home	160









Whirlpools

Free Standing Bathtubs

Steam Solutions Shower Panels









Built-in Bathtubs

Wellness at a glance







Why Spas?

More economy

An array of energy efficient technologies make our spas more economical to run and easier to enjoy more often without worrying about power consumption.

Cleaner, healthier water

Unlike swimming pools, Jaquar spas don't use harsh chemicals that can be harmful for the skin. Our spas feature advanced water treatment technologies to ensure the cleanest, clearest water.

A superior experience

Jaquar spas have superior hydrotherapy performance and features that are usually reserved for the world's most expensive spas.

Guaranteed to last longer

Every Jaquar spa is hand crafted using industry-leading techniques and materials, which is why we can guarantee the spa shell for 10 years.

Easier to maintain

Jaquar spas give you the ultimate in easy care spa ownership without needing to spend much time on maintenance, or have a degree in chemistry to enjoy crystal clear water.

Features of Spas



Technologies that save energy and money

To let you enjoy using them without worrying about the power bill, Jaquar spas come with a whole range of energy efficient technologies.



Cabinet Insulation

Jaquar spas have insulation in the perimeter of their cabinets to maintain the warmth of the water, and the spa's plumbing and equipment, further reducing your energy costs.



Intelligent Thermal Regulation

Allows the spa to tune itself to its environment, day-to-day and season-to-season, thus reducing your heating costs by up to 20%.



Smart meter ready

Using Power Save software, Jaquar spas can be designed to do the filtering and heating when power costs are at their lowest. You can tailor the operation of your Jaquar spa to take advantage of smart meter technology and reduce your running costs.



Micro Filtration

The top priority is to remove waterborne contaminants.



Hydroflow jets

A Jaquar spa's hydroflow jets are designed to maximise jet pressure and provide a world-class hydrotherapy experience giving different massage action in each seat.



Ergonomic design

Jaquar spas are designed to maximise your comfort. Jets are positioned to massage tired muscles. The controls are within easy reach. And relaxation comes automatically.



Easy to operate

Jaquar spa control systems are intuitive and easy to operate and offer maximum flexibility and control. The top side panel controls most functions with one touch of a button. More advanced controls can be accessed through the simple English



Two lounger seats

To avoid arguments over who gets the spa's lounger (usually the most comfortable and most coveted seat in the spa), most Jaquar spas have two luxurious hydrotherapy loungers.



Individual pressure control

To ensure complete satisfaction for all, each seat in your Jaquar spa can be controlled with the seat's pressure control dial. In addition, most jets can be individually controlled, directing pressure to where you need it most.



Dynamic lighting options

Flood lighting, jet lights, backlit drink holders and water features, waterline illumination and access lighting can all be added to your Jaquar spa to enhance your experience.
Lighting programs can be controlled using the spa's topside controller.



menu functions.

Neck therapy collar

Optional on most Jaquar models, the neck therapy collar incorporates jets specially designed to eliminate stress and tension carried in the neck and shoulder area. Opt for the neck therapy collar to soothe away the stresses of your day.



Spa Health Indicator


Your Jaquar Spa is also equipped with an early warning 'Spa Health Indicator' light. This light comes on to indicate that the product needs service, maintenance or attention to verify any fault that may arise, and to prevent chances of damage.



Gemini

2100 x 1100 x 740 mm (2 Seater)





WSP-SLV-SPANF2001X

Gemini Spa with Stairs panels, Hard Cover JETS:

5" Directional Jet3" Directional Jet

3" Spinning Jet

4

Water Cascade Jet Total Jets

1 10

Key features



Thermoclad cabinet



Perimeter insulation



Thermobond 4 layer shell construction



Duraflex plumbing



Underwater Led light



Backlit drink Holders



Chromo cascade grab bar



UV sterilising system



Set & forget control system



Multi-colour Spa light



Hydrotherapy Recliners



Aromatherapy



Illuminated topside controls



Ozone filtration



Reinforced foot wall



Micro filteration



Individual seat pressure control



Steps



Dry weight 220kg



Filled weight 467kg



Water capacity 300 litres



Spa controller gecko



Jet pump(s) 2.5x1 hp



Variable output heater 1.3kW



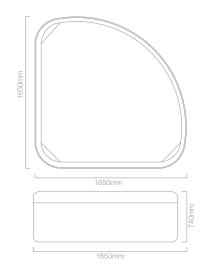
Electrical requirements max 15 amps



Fisher 2

1650 x 1650 x 740 mm (2 Seater)





WSP-SLV-SPAFISHER

Fisher 2 Spa with Stairs panels, Hard Cover 3" Directional Jet 2" Directional Jet Total Jets

Key features



Thermoclad cabinet



Perimeter insulation



Thermobond 4 layer shell construction



8

8

16

Duraflex plumbing



UV sterilising system



Set & forget control system



Multi-colour spa light



Hydrotherapy Recliners



Ozone filtration



Reinforced foot wall



Micro filteration



Moulded headrests



Steps



Dry weight 220kg



Filled weight Wate 620kg 40



Water capacity 400 litres



Spa controller



Jet pump(s) 2.5x1 hp



Variable output heater 3 kw




Electrical requirements max 15 amps



Avante

1870 x 1280 x 740 mm (2 Seater)





ASP-SLV-SPAAVANTE

Spa Avante Top Hard Cover

JETS:

3" Directional Jets 2" Directional Jets

8 Total 16

Key features



Thermoclad cabinet



Perimeter insulation



Thermobond 4 layer shell construction



8

Duraflex plumbing



UV sterilising



Set & forget control system



Multi-colour spa light



Hydrotherapy recliners



Aromatherapy



Ozone filtration



Foot jets



Micro filteration



Moulded headrests



Dual controls



Individual seat pressure control



Wifi enabled



Bluetooth music system







Filled weight 779kg



Water capacity 600 litres



Spa controller



Jet pump(s) 2 hp




Electrical requirements max 15 amps



Mercury

2000 x 2000 x 920 mm (5 Seater)





WSP-SLV-SPA5S1990VX

Mercury Spa with Stairs panels, Hard Cover

JETS:

- 5" Single Hole Spinning Jets 4 3" Directional Jets 8 2" Spinning Jets 4
- 2" Directional Jets 14

Air Jets 16 Water Cascade Jet 2 Laminar Jets 49 Total

Key features



Thermoclad cabinet



Perimeter insulation



Thermobond 4 layer shell construction



Duraflex UV sterilising plumbing system



Set & forget control system



Spa light



Hydrotherapy Recliners



Aromatherapy



Illuminated topside controls



Ozone filtration



Reinforced foot wall



Micro filteration



Neck therapy co**ll**ar



Moulded headrests



Steps



Specifications



Dry weight 292kg



Filled weight 1292kg



Water capacity 1000 litres



Programmable circulation pump 250w



Jet pump(s) 2.5x1 hp



Electrical requirements max 15 amps



Variable speed air blower 700w



output heater 3kW



Aquagym Max Extreme

4490 x 2310 x 1300 mm (4 Seater)





WSP-SLV-SPA4S449VX

Aquagym Max Extreme with Stairs panel, Thermic Cover

JETS:

- 5" Directional Jet 2 5" Single Hole Spinning Jet 3
- 3" Directional Jet 8
- 3" Spinning Jet 2" Directional Jet 2" Spinning Jet Air Jet
- 10 24 16

14

Water Feature Jet Laminar Jet 4 Swim Jet 4 Total 86

Key features



Thermoclad cabinet



Perimeter insulation



Thermobond 4 layer shell construction



Duraflex plumbing



UV sterilising system



Set & forget control system



Programmable multi-colour spa light



Hydrotherapy recliners



Adjustable aromatherapy



Illuminated topside controls



Ozone filtration



Reinforced foot wall



Micro filteration



Foot jets



Moulded headrests



Individual pressure control





Dry weight 1052kg



Filled weight



Water capacity 8100 litres



Spa controller



Programmable circulation pump 250w



Jet pump(s) 2.5 hp x 3




Variable speed air blower 700w



Variable output heater 6kW




Electrical requirements max 15 amps



Mercury

2000 x 2000 x 920 mm (5 Seater)







WSP-SLV-SPA5S1990VX

Mercury Spa with Stairs panels, Hard Cover

JETS:

- 5" Single Hole Spinning Jets 4 3" Directional Jets 8 2" Spinning Jets 4
- 2" Directional Jets 14

Air Jets

Water Cascade Jet 2 Laminar Jets 49 Total

Key features



Thermoclad cabinet



Perimeter insulation



Thermobond 4 layer shell construction



Duraflex plumbing



UV sterilising system



Set & forget control system



16

Multi-colour Spa light



Hydrotherapy Recliners



Aromatherapy



Illuminated topside controls



Ozone filtration



Reinforced foot wall



Micro filteration



Foot jets



Neck therapy collar



Moulded headrests



Individual seat pressure control



Steps

Specifications



Filled weight 1292kg



Water capacity 1000 litres



sv2

Spa controller



Programmable circulation pump 250w



Jet pump(s) 2.5x1 hp



Electrical requirements max 15 amps



Variable speed air blower 700w



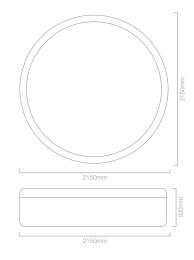
Variable output heater 3kW



Nirwana

2150 x 2150 x 920 mm (5 Seater)





WSP-SLV-SPANIRWANA Nirwana Spa (5 seater), with Stairs panels & Hard Cover JETS:
3" Directional Jet
3" Spinning Jet

7 | Air jet 8 | Total Jets 10 25

Key features



Thermoclad cabinet



Perimeter insulation



Thermobond 4 layer shell construction



Duraflex Plumbing



UV sterilising system



Set & forget control system



Multi-colour spa light



Ozone filtration







Specifications



Dry weight 320kg



Water capacity 1000 litres



Spa controller sv2



Jet pump(s) 2.5x1 hp




Electrical requirements max 15 amps



Programmable circulation pump 250w



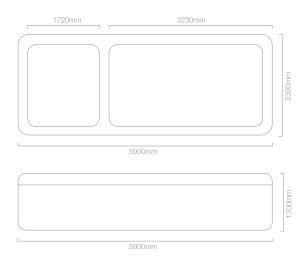
Variable output heater 3kW



Hydrozone

5900 x 2300 x 1300 mm (5 Seater)





WSP-WHT-SPA5S590VX

Hydrozone Swim Spa with Stairs panel, Hard Cover

JETS:

- 5" Directional Jets 2
 5" Single Hole Spinning Jets 5
 3" Directional Jets 6
- 3" Directional Jets
 3" Spinning Jets
- 2" Spinning Jets Air Jets Water Cascade Jets

2" Directional Jets

- 14 | Swim 12 | Lamina 16 | Total 2
 - Swim Jets4Laminar Jets6Total76

Key features



Thermoclad cabinet



Perimeter insulation



Thermobond 4 layer shell construction



9

Duraflex plumbing



UV sterilising system



Set & forget control system



Programmable multi-colour spa light



Hydrotherapy recliners



Adjustable aromatherapy



Illuminated topside controls



Ozone filtration



Reinforced foot wall



Micro filteration



Dual controls



Moulded headrests



Steps



Dry weight 1382kg



Filled weight 9942kg



Water capacity spa 1530 litres swim 7030 litres



Spa controller sv4+sv2



Programmable circulation pump 250w x 2



Jet pump(s) 2.5hp x 5



Variable speed air blower 700w



Variable output heater 6kw/3kW



Electrical requirements max 15 amps



Xenon

2340 x 2340 x 920 mm (6 Seater)






Xenon Spa with Stairs panel, Hard Cover

JETS:

- 5" Double Hole Spinning Jets 25" Single Hole Spinning Jets 4
- 3" Directional Jets
- 2" Directional Jets 2" Spinning Jets
- Air Jets



Water Cascade Jets
Laminar Jets

2340mm

Total 45

Key features



Thermoclad cabinet



Perimeter insulation



Thermobond 4 layer shell construction



Duraflex plumbing



Purezone UV sterilising system



Set & forget control system



20

Programmable multi-colour spa light



Adjustable aromatherapy



2

Illuminated topside controls





Reinforced foot wall



Micro filteration



Moulded headrests



Foot jets



Wine cooler



Child seat



Individual seat pressure control



Steps



Dry weight 334kg



Filled weight 1534kg



Water capacity 1200 litres



Spa controller sv2



Programmable circulation pump 250w



Jet pump(s) 2.5x1 hp



Variable speed air blower 700w



Variable output heater 3kW



Electrical requirements max 15 amps



Palladium

3520 x 2290 x 920 mm (9 Seater)





3520mm

WSP-SLV-SPA8S3520VX

Palladium Spa with Stairs panel, Hard Cover

JETS:

- 5" Directional Jet 6
 5" Single Hole Spinning Jet 14
- 3" Directional Jet 12
- 3" Spinning Jet2" Directional Jet
- 2" Spinning Jet
- 2 | A 24 | V

8

- Air Jet
 Water Cascade Jet
 Laminar Jet
- Laminar Jet 4 Total 93

Key features



Thermoclad cabinet



Perimeter insulation



Thermobond 4 layer shell construction



Duraflex plumbing



UV sterilising system



Set & forget control system



Hydrotherapy recliners



Adjustable aromatherapy



Illuminated topside controls



Ozone filtration



Reinforced foot wall



Micro filteration



Foot jets



Programmable multi-colour Spa light



Moulded headrests



Individual seat pressure control



Neck therapy collar



Steps



Dry weight 490kg



Filled weight War 4090kg



Water capacity 3600 litres



Spa controller sv2



Programmable circulation pump 250w



Jet pump(s) 2.5hp x 2



Variable speed air blower 700w



Variable output heater 6kW





Electrical requirements max 15 amps



Aqua swim

4500 x 2300 x 1300 mm





WSP-SLV-AQUASWIM13TP

Jaquar aqua swim top with swim jets, chromotherapy & uv filtration system

JETS:

Swim Jets Total

Key features



Perimeter insulation



Thermobond 4 layer shell construction



Duraflex plumbing



UV sterilising system



2

Set & forget control system



Ozone filtration



Reinforced foot wall



Micro filteration



Digital Control panel



Powerful and efficient pumps

Spa-hydroglow



Programmable multi-colour spa light

Specifications



Spa controller svm 2



Dry weight 696kg



Filled weight 7496kg



Electrical requirements max 15 amps



Jet pump(s) 2.5hpx2



Programmable circulation pump 250w



Variable output heater 3kW


			_								
		Jagu	ıar Sr	nas n	rodu	ct fea	atures	s shee	> †		
Product Name	Hydrozone	Gemini	Neon	Xenon	Mercury	Palladium	Aquagym Max	Aqua swim1300 top version	Fisher 2	Nirvana	Spa Avante
Size	590x230x130	210x110x74	206x169 x82	230x230x92	200x200x92	35 x229x92	449x23 x130	450x230x130	165x165x74	215x92	187x128x74
Dry Weight	1382kg	167kg	254kg	334kg	292kg	490kg	1052kg	696kg	220kg	320kg	179kg
Filled Weight	9902kg	467kg	854kg	1534kg	1292kg	4090kg	9152kg	7496kg	620kg	1320kg	779kg
Water Capacity	Spa 1530 ltr, Swim 7030ltr	300 litres	600 litres	1200 litres	1000 litres	3600litres	8100 litres	6800 litres	400 litres	1000 litres	600litres
Spa Controller	SV4 + SV2	Gecko	SV2	SV2	SV2	SV3	SV4	SV M2	SV2	SV2	SV2
Programmable Circulation Pump	250 WX2	X	250 W	250W	Χ	250W	X				
Variable Speed Air Blower	700W	X	700W	700W	700W	700W	700W	X	Χ	700W	X
Jet Pump(s)	2.5 hp x 4, 2.5hp x 1 or (2.5 hp x 5)	2.5 hp x 1	2.5 hp x 1	2.5x1 hp	2.5x1 hp	2.5 hp x 2	2.5 hp x 4	2.5 hp x 2	2.5 hp 2speed x 1	2.5 hp x 1	2 hp 2speed x 1
Variable Output Heater	6 kW max/ 1.3 kW max	3 KW	3 KW	3kW	3kW	6KW	6KW	3KW	3KW max	3KW	3KW
Electrical Requirements	Max 60 amps	15 amps	15 amps	Max 15 amps	Max 15 amps	Max 40 amps	Max 45 amps	Max 32 amps	15 amps	15 amps	15 amps
5" Directional Jet	2	1	Χ	Χ	Х	6	2	X	Χ	X	X
5" Double hole spinning Jet	X	Χ	Χ	2	X	X	0	X	Χ	X	X
5" Single Hole Spinning Jet	5	X	2	4	4	14	3	X	Χ	X	X
3" Directional Jet	6	4	Χ	4	8	12	8	X	8	7	8
3" Spinning Jet	9	4	4	X	X	2	10	X	Χ	8	X
2" Directional Jet	14	X	10	4	14	24	24	X	8	X	8
2" Spinning Jet	12	X	18	8	4	8	16	X	Χ	X	X
Air Jet	16	X	16	20	16	22	14	X	Χ	10	X
Water Cascade Jet	2	1	1	1	1	1	1	X	Χ	X	X
Swim Jet	4	X	X	X	X	X	4	2	Χ	X	Χ
Volcano Jet	X	X	1	Χ	X	X	X	X	Χ	X	Χ
Laminar Jet	6	X	2	2	2	4	4	X	Χ	X	Χ
Set & Forget Control System	•	•	•	•	•	•	•	•	•	•	•
Thermo bond 4 layer shell construction	٠	•	•	•	•	٠	٠	٠	•	٠	•
Reinforced Foot Wall	•	•	•	•	•	•	•	•	Χ	X	X
Child Seats & Wine Cooler	X	X	X	•	X	X	X	X	Χ	X	X
Programmable Circulation Pump	•	•	•	•	•	•	•	•	•	•	•

Note

Symbol indicate that particular feature is available in that product.
 X Symbol indicate that particular Feature is not available in that product.

		Jagu	ıar Sr	nas n	rodu	ct fea	atures	s shee	 		
Product Name	Hydrozone	Gemini	Neon	Xenon	Mercury	Palladium	Aquagym Max	Aqua swim1300 top version	Fisher 2	Nirvana	Spa avante Extreme
Size	590x230x130	210x110x74	206x169 x82	230x230x92	200x200x92	35 x229x92	449x23 x130	450x230x130	165x165x74	215x92	187x128x74
"Twin Accu-Pressure Seats	"X	X	•	X	X	•	X	X	Χ	Χ	X
Hydrotherapy Recliners	•	•	X	•	•	X	•	X	Χ	X	X
Water Spout	X	X	X	•	X	X	X	X	Χ	Χ	X
Dual Controllers	•	Х	Х	X	X	Х	Х	X	Χ	X	X
Programmable	•	•	0	•	•	•	•	•	0	•	•
Multi-Colour Spa Light											
Moulded Headrests	•	•	•	•	•	•	•	X	•	X	•
Water Cascade	•	•	•	•	•	•	•	Х	X	X	X
Adjustable Aromatherapy	•	•	0	0	•	•	•	X	Χ	X	X
Lockable Hard Cover (Thermic Cover)	•	•	٠	•	•	•	٠	•	0	•	•
Illuminated Topside Controls	•	0	•	0	•	•	•	X	Χ	X	X
Cup holder illumination	•	•	•	•	2	•	•	X	Χ	•	Х
Individual Seat Pressure Controls	•	X	•	•	•	•	•	X	X	X	X
Neck therapy collar	•	X	X	X	•	•	•	X	Χ	Χ	X
Intelligent thermal tuning	•	0	•	0	•	•	0	•	0	•	•
Perimeter Insulation	•	•	•	•	•	٠	•	•	0	•	•
Duraflex plumbing	•	•	•	•	•	•	•	•	•	•	•
Frame	Steel Frame	plastic frame	plastic frame	plastic frame	plastic frame	Steel Frame	Steel Frame	Steel Frame	Timeber support Frame	Timeber support Frame	Timeber support Fram
Thermoclad cabinet	•	•	•	•	•	•	•	X	•	•	•
Base	PVC Base	ABS Base	ABS Base	ABS Base	ABS Base	PVC Base	PVC Base	X	ABS Base	ABS Base	ABS Base
Water fall	X	•	Х	X	Х	Χ	X	X	Χ	Χ	X
Foot jet	•	X	•	•	•	•	•	X	Χ	Χ	•
Micro Filtration	•	Skimmer	•	•	•	•	•	•	Χ	Χ	X
Ozone	•	•	•	•	•	•	•	•	•	•	•
UV	•	•	0	0	•	•	•	•	0	•	•
Clean up cycle	•	•	•	•	•	•	•	•	•	•	•
					rranty	Table					
Shell Warranty	5 Years	5 Years	5 Years	5 Years	5 Years	5 Years	5 Years	5 Years	5 Years	5 Years	5 years
Structual Warranty	10 Years	10 Years	10 Years	10 Years	10 Years	10 Years	10 Years	10 Years	10 Years	10 Years	10 Years
Electrical Warranty	2 Years	2 Years	2 Years	2 Years	2 Years	2 Years	2 Years	2 Years	2 Years	2 Years	2 years
Jets Warranty	5 Years	5 Years	5 Years	5 Years	5 Years	5 Years	5 Years	5 Years	5 Years	5 Years	5 years

[•] Symbol indicate that particular feature is available in that product.
X Symbol indicate that particular Feature is not available in that product.



Saunas

A Sauna is a bathhouse or room, usually made of wood, which uses dry heat to induce perspiration, with steam being produced by pouring water on heated stones. Perspiration or sweating is one of the main ways our bodies get rid of the traces of hundreds of toxins that accumulate inside us from pesticides, drugs and manmade chemicals. 15 minutes in a Jaquar sauna can help us sweat as much as we might otherwise do over an entire day or more. And the benefits of this aid in many medical conditions.

Why Saunas?

Detoxification

Saunas stimulate the body to release fat-soluble toxins, heavy metals, and other toxic chemicals in sweat via pores more effectively than any other form of heat therapy or exercise. Reports have shown that it can relieve the symptoms of drug-induced lupus. The list of chemicals claimed to be removed from the body includes: mercury, lead, copper, cadmium, manganese, sodium, chloride, arsenic, nickel, benzenes, street drugs, prescription drugs, anaesthetics, cholesterol, urea, nicotine, sulfuric acid.

Immune System Enhancement. A typical sauna session will cause a brief 1 to 3 degree F increase in body temperature. Fever is the body's defence against bacteria, microbes and consequent infection. The production of white blood cells by the bone marrow and killer T cells by the thymus results in boosting immunity, overall.

Stress Relief

Continuous strain on the autonomic nervous system leads to a high level of stress, one of the elusive causes of many chronic diseases.

Pain Relief and Control

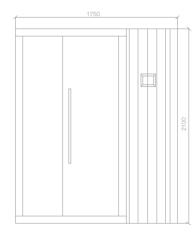
It helps in relieving muscular pain, cardivascular and other skin conditions

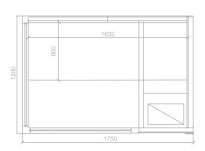
Skin Cleaning and Rejuvenation

Saunas open clogged pores allowing for removal of dirt, oil, and makeup. In addition, there are improvements in skin problems such as acne, rashes, burns, eczema and psoriasis. Scars, even keloids, may be gradually softened.



Kubix 1750 x 1200 x 2100 mm





JSA-NAW-T16120

Specifications



Wood finish hemlock



Chromotherapy



Stove heater 2 pcs. 4.5 kw with frame s shape backrest







Hygrometer



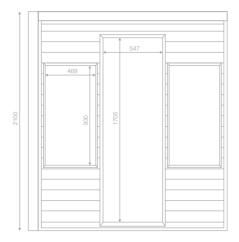
Sandglass timer

Bluetooth



Serene

1750 x 1200 x 2100 mm (3-4 Persons)



JSA-NAW-S004175



Wood finish hemlock



Stove heater 4.5 kW with frame



On heater control panel



White light with cover



Chromotherapy





Hygrometer




2 pcs. s shape backrest



Sandglass timer



Kaya 1500 x 1100 x 2100 mm (1-2 Persons)



JSA-NAW-MD3150



Wood finish hemlock



Stove heater 4.5 kW with frame



On heater control panel



Chromotherapy



2 pcs. s shape backrest



Mp3 player



Thermometer



Hygrometer



Sandglass timer



Relaxo

900 x 1050 x 1900 mm (1 Person)





JSA-NAW-DLX9011



Wood finish hemlock



Comfortable backrest



Touch control system



Combination of spectrum & black mica carbon heater1.75kw




Built-in temperature sensor




Music centre-radio Chromotherapy bluetooth, usb, aux









Why Whirlpools?

Hydromassage

A gentle jet stream massage bath that stimulates from the surface of the skin onwards. The deep tissue massage stimulates blood vessels and nerve endings, and relaxes your body's entire muscular system

Air Massage

An infinite number of air bubbles provide a caressing sensation on the skin and allow the water's soothing warmth to penetrate deeper into the body's tissue. This sensational feeling, akin to weightlessness, is accompanied by a deep experience of healing warmth.

Chromotherapy

The use of various coloured lights offers additional therapeutic benefits when used in conjunction with the whirlpool's massage. These include:

Green: has harmonious effects on the digestive system.

Yellow: radiates sun-like warmth on the body.

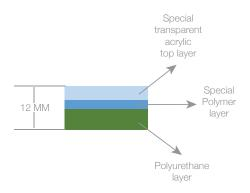
Blue: is calming and soothing and lets you float away in to your dreams. **Red:** infuses energy and vitality, giving lost strength to the entire system.

Features

The unbeatable product features are:

- Brilliant surface of sanitary acrylic
- Antibac® hygienic surface
- Increased chemical resistance
- High break strength
- Long life
- Excellent design possibilities
- Easyglide® layer
- Low specific weight
- Recyclable
- Repairable

BATHTUB LAYERS



Special transparent acrylic top layer has a high chemical resistance to: cleaning agents, perfumed foams, household detergents, body care products. It prevents surface defects, crazing/cracking, decoloration and colour fading

Special polymer for better mechanical resistance to impact and temperature

Polyurethane layer is recyclable and uses eco-friendly materials with high insulation that retain the temperature for a longer period than FRP



Safety Vacuum Breaker

This is one of the important safety features installed in Jaquar whirlpools. In case of blockage in the suction point the motor switches off automatically.



No Bacteria Formation.

Fresh Water Everytime
The water pipes connect
via Y-shaped housings,
creating a bow which
ensures the complete
drainage of water.
Unpleasant odours and,
even worse, bacteria are

thus avoided.



Environment Friendly

The pipes are made from special Food Grade PVC. These pipes have an anti bacterial coating on the inner side so that even if some drops of water stay behind after the tub is drained, there won't be any bacteria formation in the water droplets.



3 Tier Test

Each and every Jaquar whirlpool goes through a functional test with hot water after which it is tested on a European test machine for earthing resistance, insulation test and a high voltage test.



Easy To Use

The electronic keypad control activates all the hydromassage functions, to regulate Airpool intensity. All electronic parts can be installed and removed on site, thus making after-sales, what it should ideally be - a service!



Water jets

The effectiveness of the hydromassage is enhanced by how the water flow can be adjusted in intensity and direction to suit personal needs, in order to gently massage delicate areas.



Airpool jet

The airpool jets provide a gentle and delicate massage on your spine, which increases the sensation of warmth in the body and has benefical effects on the back.

The air bubbles open the insulation layer by oxygenating the body.



PMMA sheet

Jaquar whirlpools are made of the highest grade of PMMA acrylic sheet



Air suction valve

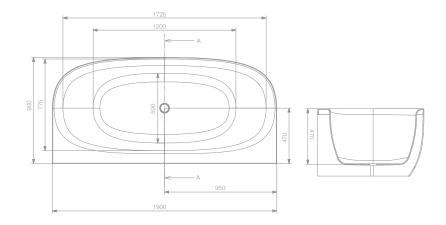
To enable suction of atmospheric air, and distribute it to each and every water jet to boost the jet pressure.











JWP-WHT-ARC190CX (Combi System)

Specifications



PMMA Sheet



PU Green Reinforcement



SS Frame



Level Sensor



Safety Vacuum Breaker



Keypad control



Overflow with drain & filler



Water Pump 1.4 HP



Super slim brass water jets 8





0.9 HP Air Blower



Micro brass Air Jets 12



Air Regulator



Disinfection



Headrests



Chromotherapy



Slim Suction Cover







Specifications



PMMA Sheet



PU Green Reinforcement



SS Frame



Level Sensor



Safety Vacuum Breaker



Keypad control



Overflow with drain & filler



Water Pump 1.4 HP



Super slim Back Jets-4 brass water jets 8



Air Regulator



Disinfection



Headrests



Chromotherapy



Slim Suction Cover

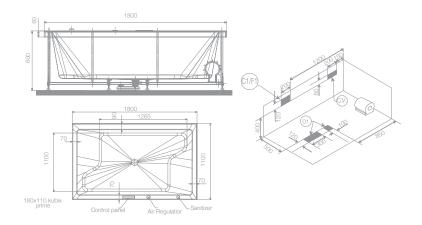
JWA-WHT-ARCFPX (Front Panel) JWA-WHT-ARCSPX (Side Panel)



Kubix Prime

1800 x 1100 x 470 mm





JWP-WHT-KUBIXPM180CX (Combi System)

Specifications





Reinforcement





SS Frame















Slim water Jets 8

















Chromotherapy

JWP-WHT-KUBIXPM180WX (Water System)

Specifications



PMMA Sheet



PU Green Reinforcement















Water Pump 1.4 HP



Slim water Back Jets-4







SS Frame





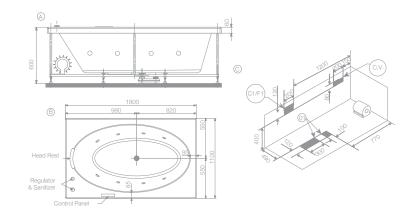




D'Arc

1800 X 1100 X 470 mm





JWP-WHT-DARC180CX (Combi System)

Specifications





Reinforcement









Overflow with

drain & filler

























Chromotherapy

JWP-WHT-DARC180WX (Water System)

Specifications



PMMA Sheet



PU Green Reinforcement



SS Frame






















Headrests



Chromotherapy

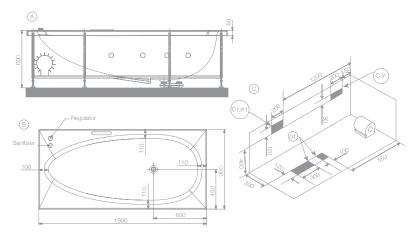
JWA-WHT-FP180X (Front Panel) JWA-WHT-SP110X (Side Panel)



Vignette Prime

1900 X 900 X 470 mm





JWP-WHT-VGNT190CX (Combi System)

Specifications



PMMA Sheet



PU Green Reinforcement



SS Frame



Safety Vacuum Breaker Level Sensor





Keypad control Overflow with



Water Pump 1.4 HP



Slim water Jets 8









Air Jets 12



Air Regulator



Disinfection



Headrests



Chromotherapy

JWP-WHT-VGNT190WX (Water System)

Specifications



PMMA Sheet



PU Green Reinforcement



SS Frame



Level Sensor



Safety Vacuum Breaker



Keypad control



Overflow with drain & filler





Slim water Jets 8





Air Regulator



Disinfection



Headrests




Chromotherapy

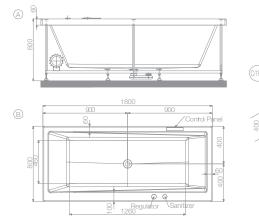
JWA-WHT-VGNTPFPX (Front Panel) JWA-WHT-VGNTPSPX (Side Panel)

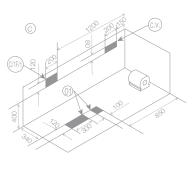


Kubix

1800 x 800 x 470 mm







JWP-WHT-KUBIX180CX (Combi System)

Specifications



PMMA Sheet



PU Green Reinforcement



Level Sensor



Safety Vacuum Breaker



Keypad control



Overflow with drain & filler





Slim water Jets 8









Air Regulator







Chromotherapy

JWP-WHT-KUBIX180WX (Water System)

Specifications



PMMA Sheet



PU Green Reinforcement



SS Frame



Level Sensor



Safety Vacuum Breaker



Keypad control



Overflow with drain & filler





Slim water Jets 8



Back Jets-4












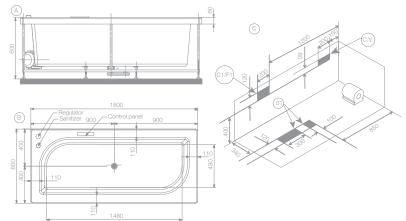
Chromotherapy

JWA-WHT-FP180X (Front Panel) JWA-WHT-SP80X (Side Panel)



Alive 1800 x 800 x 470 mm





JWP-WHT-ALIVE180CX (Combi System)

Specifications



PMMA Sheet































Air Jets 12



Air Regulator



Disinfection



Headrests



Chromotherapy

JWP-WHT-ALIVE180WX (Water System)

Specifications



PMMA Sheet



PU Green Reinforcement



SS Frame



Level Sensor



Safety Vacuum Breaker



Keypad control



Overflow with drain & filler



Water Pump 1.4 HP



Slim water Jets 8













Chromotherapy

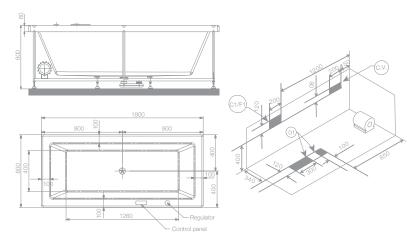
JWA-WHT-FP180X (Front Panel) JWA-WHT-SP80X (Side Panel)



Fonte

1800 x 800 x 450 mm





JWP-WHT-FONTE180CX (Combi System)

Specifications



PMMA Sheet



PU Green Reinforcement



Level Sensor





















Air Regulator







Chromotherapy

JWP-WHT-FONTE180WX (Water System)

Specifications



PMMA Sheet



PU Green Reinforcement



SS Frame Level Sensor



Safety Vacuum Breaker



Keypad control



Overflow with Drain pipe



Water Pump 1 HP

Slim water Jets 6









Chromotherapy

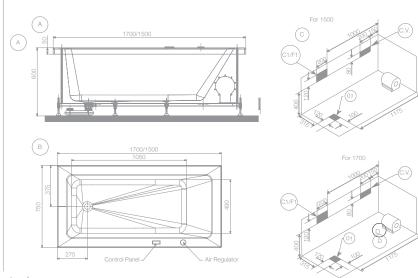
JWA-WHT-FP180X (Front Panel) JWA-WHT-SP80X (Side Panel)



Fonte

1700 x 750 x 420 mm 1500 x 750 x 420 mm





JWP-WHT-FONTE170CX / JWP-WHT-FONTE150CX (Combi System)

Specifications



PU Green

Reinforcement





























0.9 HPAir Blower

Air Jets 12

Air Regulator

Headrests

Chromotherapy

JWP-WHT-FONTE170WX / JWP-WHT-FONTE150WX (Water System)

Specifications

















control


















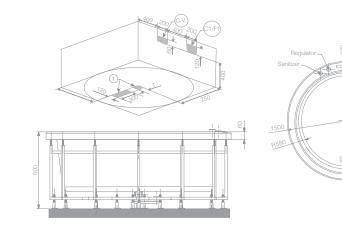
Chromotherapy

JWA-WHT-FONTE170FPX / JWA-WHT-FONTE150FPX (Front Panels) JWA-WHT-SP75X (Side Panel)



Fonte-R 1500 X 1500 X 470 mm





JWP-WHT-POINT150CX (Combi System)

Specifications



PMMA Sheet



PU Green Reinforcement



SS Frame



Level Sensor



Safety Vacuum Breaker



Keypad control



Overflow with drain & filler



Water Pump 1.4 HP



Slim water Jets 8









Air Regulator



Disinfection



Chromotherapy

JWP-WHT-POINT150WX (Water System)

Specifications



PMMA Sheet



PU Green Reinforcement



SS Frame



Level Sensor



Safety Vacuum Breaker



Keypad control



Overflow with drain & filler



Water Pump 1.4 HP




Slim water Jets 8



Air Regulator



Chromotherapy



Fusion

1400 X 1400 X 450 mm



JWP-WHT-GMI140CX (Combi System)

Specifications



PMMA Sheet



PU Green Reinforcement



SS Frame



Level Sensor Safe



Safety Vacuum Breaker



Keypad control



Overflow with drain & filler



Water Pump 1 HP



Slim water Jets 8









Air Jets 12



Air Regulator



Disinfection



Headrests



Chromotherapy

JWP-WHT-GMI140WX (Water System)

Specifications



PMMA Sheet



PU Green Reinforcement



SS Frame



Level Sensor



Safety Vacuum Breaker



Keypad control



Overflow with drain & filler



Water Pump 1 HP



Slim water Jets 6



徽

Air Regulator



Disinfection



Headrests



Chromotherapy

JWA-WHT-FUSNCPX (Angular Panel)

	Range Product Name	Arc ARC 1900X900	Kubix KUBIX 1800X800	Alive ALIVE 1800X800	D'Arc D'Arc 1800X1100	Vignette Prime 1900X900	Fonte R 1500X1500
	Size	1900X900	1800X800	180X800	1800X1100	1900X900	1500X1500
	Depth	470	470	470	470	470	470
	Material	PMMA	PMMA	PMMA	PMMA	PMMA	PMMA
	Reinforcement	PU Green Reinforcement	PU Green Reinforcement				
	Water jets	8	8	8	8	8	8
	Slim and flat Water jets	•	•	•	•	•	•
DI	Air jets	12	12	12	12	12	16
Physical	Back jets	4	4	4	4	4	0
	Feet jets	0	0	0	0	0	0
	Pump water	1.4HP	1.4HP	1.4HP	1.4HP	1.4HP	1.4HP
	Air blower	0.90Hp	0.90Hp	0.90Hp	0.90Hp	0.90Hp	0.90Hp
	Chromotherapy	•	•	•	•	•	•
	White Light	X	X	X	X	X	Χ
	Headrest	•	•	•	•	•	X
	Overflow with drain & filler	•	•	•	•	•	•
Safety	3 Tier Testing	•	•	•	•	•	•
Calciy	Steel Frame	SS202	SS202	SS202	SS202	SS202	SS202
	Sanitazation/System Clean	•	•	•	•	•	•
	Food Grade Pipe	•	•	•	•	•	•
Hygiene	Bow shape Pipes	•	•	•	•	•	•
	Level sensor	•	•	•	•	•	•
	Self drainage system	•	•	•	•	•	•
Control	Digital	•	•	•	•	•	•
Control	Cross	X	X	X	X	X	X

Warranty Table									
	Range	Arc	Kubix	Alive	D'Arc	Vignette Prime	Fonte R		
Warranty	Product Name	ARC 1900X900	KUBIX 1800X800	ALIVE 1800X800	D'Arc 1800X1100	1900X900	1500X1500		
	Body	5	5	5	5	5	5		
	Electrical	2	2	2	2	2	2		
	Jets	5	5	5	5	5	5		

Note:


[•] Symbol indicate that particular feature is available in that product. X Symbol indicate that particular Feature is not available in that product.

	Range Product Name	Fonte 1800X800	Fusion 1400X1400	Fonte Fonte 1500x750	Fonte Fonte 1700x750	Kubix Prime D'Arc 1800X1100
	Size	1800X800	1400X1400	1500x750	1700x750	1800X1100
	Depth	450	450	420	420	480
	Material	PMMA	PMaMA	PMMA	PMMA	PMMA
	Reinforcement	PU Green Reinforcement				
	Water jets	6	6	6	6	8
	Slim and flat Water jets	•	•	•	•	•
Physical	Air jets	12	12	12	12	16
Pilysical	Back jets	4	4	4	4	4
	Feet jets	0	0	0	0	0
	Pump water	1.0HP	1.0HP	1HP	1HP	1.4HP
	Air blower	0.90Hp	0.90Hp	0.90Hp	0.90Hp	0.90Hp
	Chromotherapy	•	•	•	•	•
	White Light	X	X	X	Χ	X
	Headrest	•	•	•	•	•
	Overflow with drain & filler	X	•	X	Χ	•
Safety	3 Tier Testing	•	•	•	•	•
Galoty	Steel Frame	SS202	SS202	SS202	SS202	SS202
	Sanitazation/System Clean	X	X	X	X	•
	Food Grade Pipe	•	•	•	•	•
Hygiene	Bow shape Pipes	•	•	•	•	•
Control	Level sensor	•	•	•	•	•
	Self drainage system	•	•	•	•	•
	Digital	•	•	•	•	•
	Cross	X	X	X	Χ	X

Warranty Table									
	Range	Fonte	Fusion	Fonte	Fonte	Kubix Prime			
Warranty	Product Name	1800X800	1400X1400	Fonte 1500x750	Fonte 1700x750	Kubix Prime 1800X1100			
	Body	5	5	5	5	5			
	Electrical	2	2	2	2	2			
	Jets	5	5	5	5	5			

Note:

[•] Symbol indicate that particular feature is available in that product. X Symbol indicate that particular Feature is not available in that product.







Queens

1702 x 787 x 434/615 mm



JBT-WHT-FSBTMAD1778: Free Standing Bath Tub with Chrome Over Flow, Drain & Legs JBT-WHT-FSBTMAD1778G: Free Standing Bath Tub with Gold Over Flow, Drain & Legs



Free standing bathtub



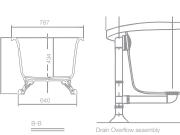
Lucite acrylic sheet

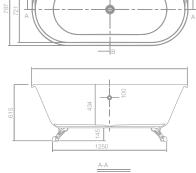


Overflow & wast



Zinc alloy legs / feet







Alaska

1712 x 760 x 440/580 mm



JBT-WHT-FSBT177542X:

Free Standing Bath Tub with Over Flow & Drain

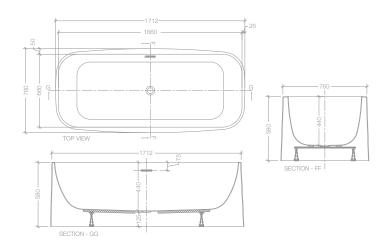


Free standing bathtub



Lucite acrylic sheet







Saipan 1690 x 800 x 445/565 mm



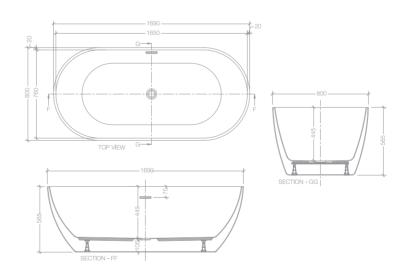
JBT-WHT-FSBT177544X: Free Standing Bath Tub with Over Flow & Drain



Free standing bathtub



Overflow & drain





Eggy 1700 x 850 x 450/580 mm



JBT-WHT-FSBTPB278X: Free Standing Bath Tub with Over Flow & Drain

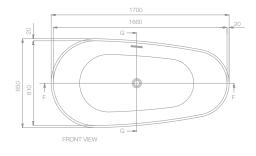


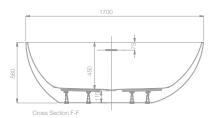
Free standing bathtub



Lucite acrylic sheet











Julia 1715 x785 x 400/560 mm



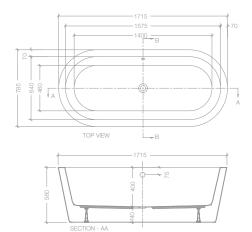
JBT-WHT-FSBT177840X: Free Standing Bath Tub with Over Flow & Drain

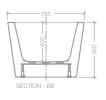


Free standing bathtub









^{*560} mm is the outer size







Arc 1900 x 900 x 470 mm



JBT-WHT-ARC190X: Built-in Bathtub

Specifications

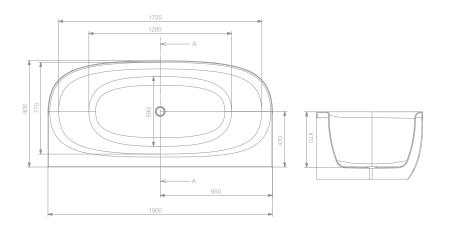




JWA-WHT-ARCFPX: Front Panels
JWA-WHT-ARCSPX: Side Panels
JWA-BLK-FRARC190X90: Frame

IWA-CHR-ACC00510X: Legs

JWA-CHR-132201: Drain pipe with overflow & filler JWA-CHR-DRNPIPE80: Drain pipe with overflow



^{**} In case of one side wall installation 2 side panels and one front panel is must for installation.



Kubix Prime



JBT-WHT-KUBIXP180X: Built-in Bathtub

Specifications



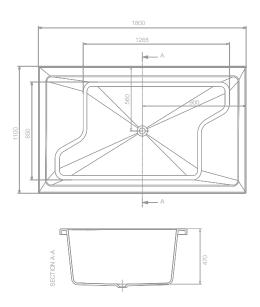


JWA-WHT-FP180X: Front Panel JWA-WHT-SP110X: Side Panel

JWA-CHR-132401: Drain Pipe 900mm with overflow & filter JWA-CHR-DRNPIPE100: Drain Pipe 1000mm with overflow

IWA-CHR-ACC00510X: Base Europa Kit

JWA-BLK-FRAME180x110: Powder Coated MS Frame





Fonte 1500 x 750 x 420 mm



JBT-WHT-FONT150X: Built-in Bathtub

Specifications



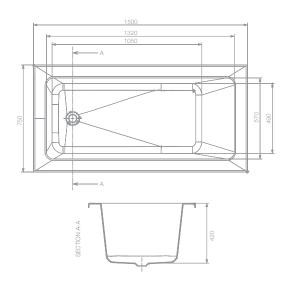


JBT-WHT-FONT150X: Built-in Bathtub
JWA-WHT-FONT150FPX: Front Panels

JWA-WHT-SP75X: Side Panels

JWA-CHR-DRNPIPE70: (Drain Pipe)* with Overflow
JWA-CHR-DRNPIPE80: Drain Pipe with Overflow
JWA-CHR-132201: Drain Pipe with Overflow & Filler
JWA-BLK-FFONTE 150x75: Powder Coated MS Frame

IWA-CHR-ACC00510X: Base Europa Kit





Fonte 1700 x 750 x 420 mm



JBT-WHT-FONT170X: Built In Bathtub

Specifications





JBT-WHT-FONT170FPX: Front Panel JBT-WHT-FONT170SPX: Side Panel

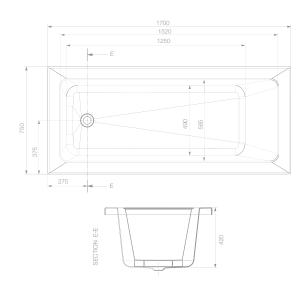
JWA-CHR-DRNPIPE70: (Drain Pipe)* with overflow

 $\ensuremath{\mathsf{JWA\text{-}CHR\text{-}DRNPIPE80}}$: Drain Pipe 800mm with overflow

JWA-CHR-132201: Drain Pipe with Overflow & Filler

IWA-CHR-ACC00510X: Base Europa Kit

JWA-BLK-FFONTE170 x 75: Powder Coated MS Frame





Kubix 1800 x 800 x 470 mm



JBT-WHT-KUBIX180X: Built-in Bathtub

Specifications



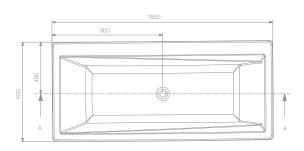


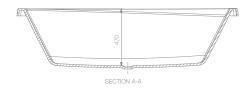
JWA-WHT-FP180X: Front Panel JWA-WHT-SP80X: Side Panel

JWA-CHR-132201: Drain Pipe with Overflow & Filler
JWA-CHR-DRNPIPE80: Drain Pipe 800mm with overflow

IWA-CHR-ACC00510X: Base Europa Kit

JWA-BLK-FRAME 180 x 80: Powder Coated MS Frame







Alive 1800 x 800 x 470 mm



JBT-WHT-ALIVE180X: Built-in Bathtub

Specifications





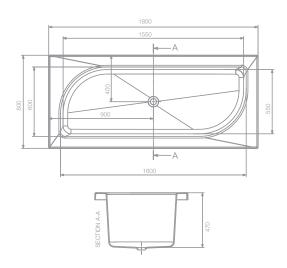
JWA-WHT-FP180X: Front Panel JWA-WHTSP80X: Side Panel

JWA-CHR-132201: Drain Pipe with Overflow & Filter

JWA-CHR-DRNPIPE80: Drain Pipe size 800mm with Overflow

JBT-WHT-ALIVE180X: Built-in Bathtub IWA-CHR-ACC00510X: Base Europa Kit

JWA-BLK-FRAME 180 x 80: Powder Coated MS Frame





D'Arc1800 x 1100 x 470 mm



JBT-WHT-DARC180X: Built-in Bathtub

Specifications





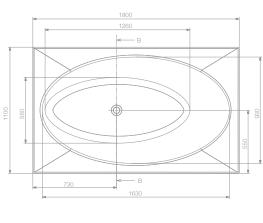
JWA-WHT-DARCSPX: Side Panel JWA-WHT-DARCFPX: Front Panel

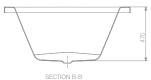
JWA-CHR-132401: Drain Pipe with Overflow & Filler

JWA-CHR-DRNPIPE100: Drain Pipe 100 cm with Overflow

IWA-CHR-ACC00510X: Base Europa Kit

JWA-BLK-FRAME 180 x 110: Powder Coated MS Frame







Fonte-R 1500 x 1500 x 470 mm



JBT-WHT-FONTR150X: Built-in Bathtub

Specifications



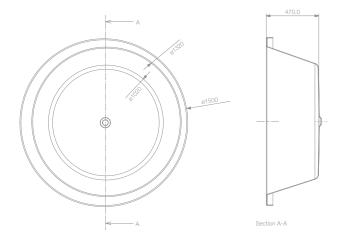


JWA-CHR-132401: Drain Pipe with Overflow & Filler

JWA-CHR-DRNPIPE100: Drain Pipe 100 cm with Overflow

IWA-CHR-ACC00510X: Base Europa Kit

JWA-BLK-FFONTR150: Powder Coated MS Frame





Vignette Prime



JBT-WHT-VGNTP190X: Built-in Bathtub

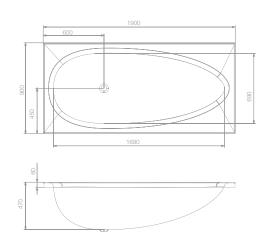
Specifications





JWA-WHT-VGNTPFPX: Front Panel JWA-WHT-VGNTPSPX: Side Panel

JWA-CHR-132201: Drain Pipe with Overflow & Filter JWA-CHR-DRNPIPE80: Drain Pipe 800mm with Overflow JWA-BLK-FVGNTP190 x 90: Powder Coated MS Frame





Fonte 1800 x 800 x 450 mm



JBT-WHT-FONT180X; Built In Bathtub

Specifications





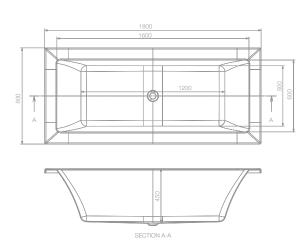
JWA-WHT-FP180X: Front Panel JWA-WHT-SP80X: Side Panel

JWA-CHR-132201: Drain Pipe with Overflow & Filler

JWA-CHR-DRNPIPE80: Drain Pipe 800 mm with Overflow

IWA-CHR-ACC00510X: Base Europa Kit

JWA-BLK-FRAME 180 x 80: Powder Coated MS Frame





Fusion

1400 x 1400 x 450 mm



JBT-WHT-FUSN140X: Built-in Bathtub

Specifications





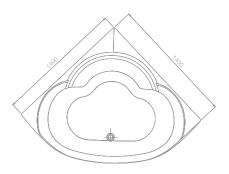
JWA-WHT-FUSNCPX: Angular Panel & Fitting

JWA-CHR-132201: Drain Pipe with Overflow & Filler

JWA-CHR-DRNPIPE80: Drain Pipe 800 mm with Overflow

IWA-CHR-ACC00510X: Base Europa Kit

JWA-BLK-FFUSN140 x 140: Powder Coated MS Frame







Bathtub Fillers Available in a range of designs to coordinate with the rest of the fixtures, Jaguar's bathtub fillers offer deck mounted and wall mounted options with convenient thermostatic controls, and a choice of telephone hand showers too.

Florentine



FLR-CHR-5095N

Bathtub Filler consisting of 2 control cocks and one spout, 20mm cartridge size

Florentine



FLR-CHR-5677

4-hole Thermostatic bath & shower mixer, deck mounted

Solo



SOL-CHR-6095

Bathtub Filler consisting of 2 control cocks and one spout, 20mm cartridge size

Solo



SOL-CHR-6271

Bathtub Mixer (Exposed adjustable legs) with telephone shower arrangement and crutch

Queen's



QQT-CHR-7095

Bathtub Filler consisting of 2 control cocks and one spout

Queen's



QQT-CHR-7277


4-Hole Bathtub Mixer Consisting of 2 No. Control Cocks, 1 Spout, 1 Telephone Shower With 8mm Dia. & 1.5m Long Flexible Tube

Continental



CON-CHR-271KN

Bathtub Mixer (Exposed Adjustable Legs) With Telephone Shower Arrangement & Crutch



Accessories

When it comes to the perfect wellness zone in your home, it's the small things that make a big difference. Jaquar's Accessories range for wellness products ensures that everything works just right for you to extract the maximum benefit from your wellness solution.

Drain Pipe



JWA-CHR-132201

(Drain Pipe)* with Overflow & Filler Drain Pipe 80 cm with Overflow Filler for Kubix, Alive, Fonte, Vignette Prime, Fusion & Arc

Available in: Chrome



JWA-CHR-132401

Drain Pipe For (D'Arc, Kubix Prime & Fonte R)* with Overflow & Filler Drain Pipe 90 cm with Overflow Filler for Fonte R, Kubix Prime & Darc Available in: Chrome



JWA-CHR-DRNPIPE70

Drain pipe with over flow system 70 - 80 mm for jaquar whirlpool 150X75, 170X75, 180X80 & 190 X90

JWA-CHR-DRNPIPE80

Drain Pipe 80 cm with Overflow For Kubix, Alive, Fonte, Vignette Prime, Fusion & Arc

Also available

JWA-CHR-DRNPIPE100

Drain Pipe 100 cm with Overflow For Fonte R, Kubix Prime & Darc

Available in: Chrome

Headrest Sophi



JWA-BLK-HRSP120GAC06

Headrest Sophi For (Vignette/D'Arc/Fusion/Arc) Jaquar Whirlpool Available in: Black

Base Europa Kit for Bathtubs



IWA-CHR-ACC00510X Base Europa kit

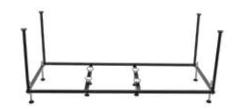
Headrest Comfort



JWA-BLK-HRCP750GAC06

Headrest Comfort For Jaquar Whirlpool Kubix/Fonte/Alive Available in: Black

MS Frame



JWA-BLK-FRAME180X80: Powder Coated MS Frame Suitable for Kubix / Alive / Fonte Bathtub 180 X 80

JWA-BLK-FFONTE170X75:

Powder Coated MS Frame Suitable for Fonte Bathtub 170 X 75

JWA-BLK-FFONTE150X75:

Powder Coated MS Frame Suitable for Fonte Bathtub 150 X 75

JWA-BLK-FRAME180X110:

Powder Coated MS Frame Suitable for Kubix Prime / D'Arc Bathtub 180 X 110


JWA-BLK-FVGNTP190X90:

Powder Coated MS Frame Suitable for Vignette Prime Bathtub 190 X 90

JWA-BLK-FFUSN140X140:

Powder Coated MS Frame Suitable for Fusion Bathtub 140 X 140

JWA-BLK-FFONTR150: Powder Coated MS Frame Suitable for Fonte "R" Bathtub 150 X 150





Why Steam Solutions?

Features

Absolute Quality of Materials

Jaquar hydromassage showers are made of co-extruded acrylic, which does not discolour and has a long life. This hygienic material, together with the smooth surfaces and tempered glass shower enclosures, makes cleaning an easy part of the product experience.

Advantages:

Stability and Mechanical Resistance

Jaquar shower boxes are characterised by stability and solidity thanks to the zinc-plated steel frame that ensures maximum rigidity of all the components. Stability and mechanical resistance are also the attributes of the shower tray reinforcement.

Easy Installation

The installation of the shower boxes is as easy as it can be: the metal frame carries the elements and is simply put together.

Digital Control

It allows you to manage all manual control functions including sequential back rain jets, back jets, waterfall cervical massage, duration of vertical hydromassage, steam bath function, light, radio and white LED lighting

Control Units

All the hydromassage shower functions can be simply adjusted through easy-to-use control units.

Manual Control

It allows you to manage the shower head and vertical jets, as well as activate the steam-bath function.

Benefits:

Clearer skin

Steam showers have the ability to unclog pores and remove deeply trapped congestion from under the surface of the skin

Infection treatment

A major benefit of regular steam showers is relief from respiratory infections

Increased circulation

Steam showers are an excellent way to naturally boost circulation throughout the body. Increased circulation brings more oxygen to cells and decreases the risk of hypertension, hardened arteries and muscle function

Stress relief

One of the most powerful benefits of steam showers is their ability to reduce both physical and mental stress



MID Series

Steam Generator

JSG-WHT-NMID40 Steam Generator Without Digital Control Panel- 4 kW 425x160x315 mm JSG-WHT-NMID60 Steam Generator Without Digital Control Panel- 6 kW 425x160x315 mm JSG-WHT-NMID90 Steam Generator Without Digital Control Panel- 9 kW 475x185x450 mm JSG-WHT-NMID120 Steam Generator Without Digital Control Panel- 12 kW 475x185x450 mm JSG-WHT-NMID150 Steam Generator Without Digital Control Panel- 15 kW 510x185x460 mm JSG-WHT-NMID180 Steam Generator Without Digital Control Panel- 18 kW 15 kW 510x185x460 mm JSG-WHT-NMID225 Steam Generator Without Digital Control Panel- 22.5 kW 15 kW 510x185x460 mm JSG-WHT-NMID240 Steam Generator Without Digital Control Panel- 24 kW 15 kW 510x185x460 mm



Specifications



Touch button





Temperature



Auto



Auto drain



Auto power off











Newly designed steam nozzle



Over heat protection



Pressure safety value

Control Plates



JSG-WHT-CPSQUARE



JSG-BLK-CPSQUARE



JSG-WHT-CPROUND



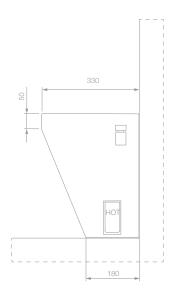
JSG-BLK-CPROUND

JSG-WHT-CPSQUARE Control Panel For Jaquar Steam Generator (White) 103x103 mm JSG-BLK-CPSQUARE Control Panel For Jaquar Steam Generator (Black) 103x103 mm JSG-WHT-CPROUND Control Panel For Jaquar Steam Generator (White) 89 mm Dia JSG-BLK-CPROUND Control Panel For Jaquar Steam Generator (Black) 89 mm Dia



Smart Vapour 600 x 330 x 420 mm





JSG-BLK-PIUVAP5000ST Jaquar Smart Vapour



4.5 kW Single phase connection



Press button Start



Vapour Sealed Chromotherapy



Aroma therapy



Built in seating area













Overheat protection

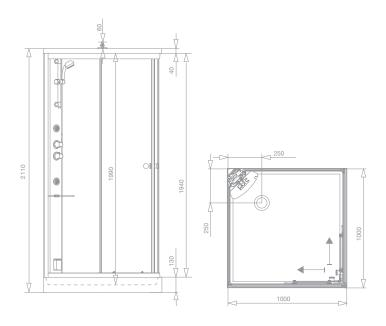


IP 44 Rating



Archimede

1000 x 1000 x 2100 mm (Square)



GSB-WHT-TU000B1H5TX Archimede Steam Cabin (Square)



Square version shower, steam



Self standing Box (corner /wall)



Shower tray and roof with integrated showerhead 300 mm



Aluminum shower column with 2 integrated round Jets



Shower Rail







Hand shower and shelf



Chromotherapy



Bluetooth music system



Sliding door shower enclosure



Tempered glass 5 mm



Steam function 2.7 kw

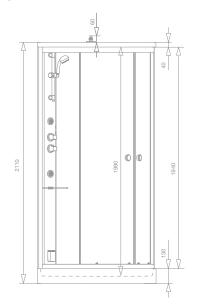


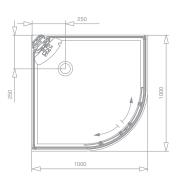
Aroma therapy



Archimede

1000 x 1000 x 2100 mm (Corner)





GSB-WHT-UM000B1H5TX



Corner version shower, steam



Self standing Box (corner /wall)





Shower tray and roof with integrated showerhead 300 mm

Aluminum shower column with 2 integrated round Jets



Shower Rail



Thermostatic mixer with diverter



Hand shower and shelf



Chromotherapy



Bluetooth music system



Sliding door shower enclosure




Tempered glass 5 mm




Steam function



Aroma therapy







Why Shower Panels?

Jaquar's shower panels make showering much more convenient, since they are almost like shower stalls, and fit even in a small bathroom. Jaquar shower panels are an easy way to increase the functionality of your existing shower area, as they can fit neatly on to the wall via their wall bars.

Maximise bathroom space

Since they are designed to be mounted on the wall, not much floor space is required to accommodate the unit.

Versatility

Instead of using a single shower head, many shower panels are available with multiple water outputs.

Wide Range

Jaquar panels are available in a wide range of prices, styles, colours, sizes and designs to suit different needs.

Easy to Install

Minimum civil work is required to install shower panels. It can be fixed into the existing pipeline



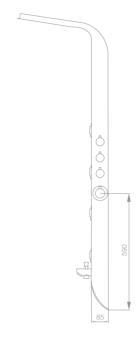
Curve Neo

NEW

1500 x 230 mm







JPL-WHT-TMCURVENEO



Dual tone aluminium body



Inbuilt ABS top shower with 60 nozzles



2 Moveable ABS body massage jets



Hand shower with flexible hose



Brass Spout



Thermostatic mixer with diverter



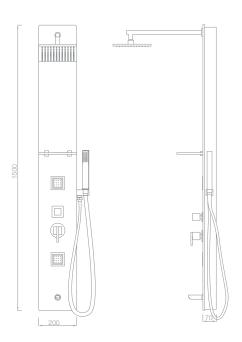
40cm stainless steel braided hose

Minimum water pressure required 2 bar



Infinity Black





JPL-BLK-G0842JAX










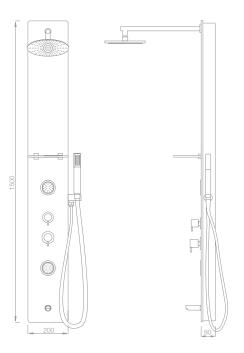






Infinity White





JPL-BLK-G0843JAX

Specifications



White tempered glass body



massage jet

Hand shower with flexible hose







Shelf



Shinny 1600 x 200 mm







JPL-SSF-ST8896



Anti-finger print stainless steel body



Movable ABS top shower



Cascade shower



2 Moveable ABS body massage jets



Hand shower with flexible hose





Thermostatic mixer with diverter



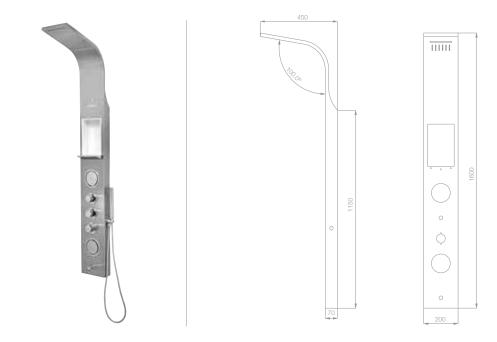
40cm stainless steel braided hose



Minimum Water pressure required 2 bar



Selfy 1600 x 200 mm



JPL-SSF-ST88158B

Specifications



Anti-finger print stainless steel body



Inbuilt ABS top shower with 60 nozzles



2 Moveable ABS body massage jets



Hand shower with flexible hose



Brass Spout



Shelf

Ö

Thermostatic mixer with diverter



40cm stainless steel braided hose



Minimum water pressure required 2 bar



SHOWER PANEL | 149



Glassy White







JPL-SSF-ST86113

Specifications



White tempered glass body



Moveable ABS top shower



4 Moveable ABS body massage jets



Hand shower with flexible hose



Brass Spout



Shelf



Thermostatic mixer with diverter



40cm stainless steel braided hose

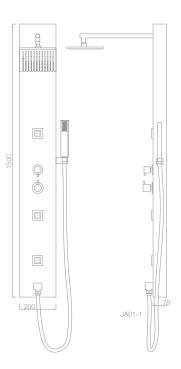


Minimum water pressure required 2 bar



Blak 1500 x 200 mm





JPL-BLK-JA011



Stainless steel structure



3 adjustable vertical jets (Square)



Moveable ABS top shower



Thermostatic mixer with diverter



Hand shower with flexible hose



Button spout





Glassy-Black







JPL-SSF-ST86112

Specifications



Black tempered Glass body



Moveable ABS top shower



2 adjustable ABS body massage jets



Hand shower with flexible hose



Brass Spout



Shelf



Thermostatic Mixer with diverter



40cm stainless steel braided hose



Minimum water pressure required 2 bar

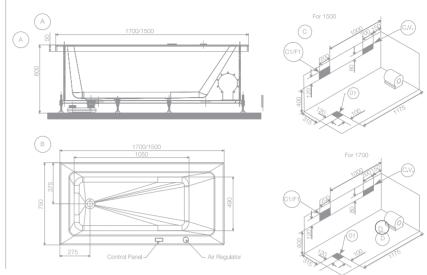






Fonte 1700 x 750 x 420 mm 1500 x 750 x 420 mm





JWP-WHT-FONTE170PCX / JWP-WHT-FONTE150PCX

Specifications





PU Green Reinforcement



SS Frame



Safety Vacuum Breaker



















Air Regulator

JWP-WHT-FONTE170PWX / JWP-WHT-FONTE150PWX

Specifications







PU Green Reinforcement



Level Sensor



Safety Vacuum Breaker







Overflow with Drain pipe






JWA-WHT-FONTE170FPX / JWA-WHT-FONTE150FPX (Front Panels) JWA-WHT-SP75X (Side Panel)



My Home 1450 x 175 x 60 mm





JPL-SSF-SPMYHOME


















Movable overhead shower

Flow Rates	0.5Bar	1.0 Bar	1.5 Bar	2.0 Bar	2.5Bar	3.0Bar	3.5Bar	4.0Bar	4.5Bar	5.0Bar	5.5Bar
My Home Shower Panel (Spout Flow Rate in Ltr/Min)	9.35	13.04	16.05	18.57	20.74	22.79	24.65	26.34	28.04	29.61	31.05
My Home Shower Panel (Shower Flow Rate in Ltr/Min)	5.42	8.03	10.03	11.68	13.16	14.44	15.68	16.81	17.83	18.87	19.77









World-class whirlpools. Proudly made by Jaquar in India.

Jaquar whirlpools are made in Jaquar's own, state-of-the-art manufacturing facilities. Using the finest raw materials and components, including imported PMMA sheets and high quality fittings, wiring and pumps, Jaquar creates products that will serve you for years and years.

The processes use too, are the best-in-class: from automated thermoforming to vacuum suction to achieve the perfect contours. Robotic reinforcement of the tub (with waste PMMA granules) for complete uniformity and efficiency. Precision drilling of the drain hole and holes for air and water jets.

The finishing touch is the polishing of the tubs and whirlpools to a deep, gleaming shine that makes it took worthy of being a world-class product from India's trusted bath fittings brand!

Warranty Table							
Name of Product Electrical and electronic	Warranty Period						
Parts in all products	2 years						
Free standing bathtub	5 years						
Built-in Bathtub	5 years						
Whirlpool	5 years						
Spa	5 years						
Steam Cabin	5 years						
Sauna	5 years						
Shower panel: parts other than electrical & electonic	5 years						
SPA - shell	10 years						
Steam generator	2 years						
Filler & other consumables	Nil						




Conceived back in 1960, the Jaquar Group has been built on the platform of the highest quality standards, aesthetics and the intent of providing world-class products. Today, the Jaquar Group caters to luxury, premium and value bathroom segments with Artize, Jaquar & Essco brands, respectively, for residential and commercial sectors across the globe.

Artize

A tribute to the fine traditions of exquisite craftsmanship and precision where design, technology and expertise combine to deliver a masterpiece. Artize products are crafted for luxurious bath spaces. Perfect harmony is the very essence of Artize-together as coordinates or even as individual pieces. Artize's exquisite craftsmanship is so stunning that it can inspire the design principles of not just your bath spaces but of your entire living spaces.







The oldest brand from India's most trusted corporate in the bathware segment, Essco has been in existence for 5 decades. A value brand that added a whole new chapter in the country's bath fittings industry by ushering in the era of the organised bath market, Essco has been supporting affordable and sustainable housing in India. Its range of quality products are not only priced reasonably, but also offer a 10-year warranty and excellent customer service. Essco has been standing tall in the Indian bath fittings industry since 1960 by delivering great performance at a low cost. And enabling Indian consumers to live a better quality of life through good sanitation and affordable housing.





Created for the premium segment, the Jaquar brand offers the Indian consumer easy access to the finest choices in bathing products. India's most trusted bath brand, Jaquar is an undisputed market leader because of its quality that is backed by unmatched customer service available nationwide, with a single number. A global Superbrand, Jaquar's wide range of products combine beautifully designed aesthetics with the highest build quality to ensure that they can withstand tough Indian usage conditions, Customer confidence in the brand is further strengthened with the 10-year warranty and industry-leading customer care. A Complete Bathroom Solutions brand, Jaguar is a one-window solution brand for anyone seeking to build a beautiful bathroom.





Jaquar Lighting gives you complete lighting solutions - for residential, commercial and outdoor use. Our extensive range lets you choose for varied budgets without compromising on quality and reliability. They are designed to complement and coordinate the most exclusive interior and exterior lifestyles and decors, from classic to contemporary. The house of Jaquar has the legacy of excellence that has been manifested time and again through its brand of bath fittings; Jaquar Lighting is no exception. Every lighting product reflects Jaquar's impeccable record of superlative quality and painstaking attention to detail.



























ONE-STOP SOLUTIONS • COORDINATED BATHROOM CONCEPTS • PRODUCTS MADE FOR TOUGH INDIAN CONDITIONS • PROUDLY MADE IN INDIA FOR THE WORLD • INDIA'S MOST TRUSTED BATH BRAND*



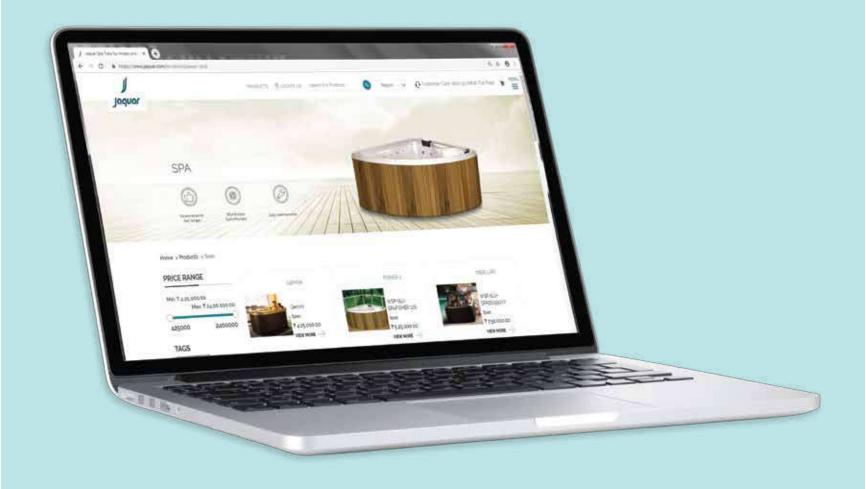




jaquar.com



1800-121-6808 (Bathroom) **1800-212-6808** (Lighting)



Jaquar Online

Explore Jaquar's wide range of Complete Bathroom Solutions on your screens, anytime at www.jaquar.com and get the showroom experience right in the comfort of your home.

- Download Technical Drawings with Specifications, Product Images and CAD Drawings
- See 3-Dimensional view of products
- Find the Dealer/Retailer nearest to your location
- Download Brochures of Jaquar's latest products and find the ones that fit your style
- Subscribe to Jaquar emails and be the first to learn about our new launches
- Connect with us on our social media pages

Download
The Jaquar App
For Complete
Bathroom Solutions.
Anytime. Anywhere.























Scan the QR code to view the brochures



